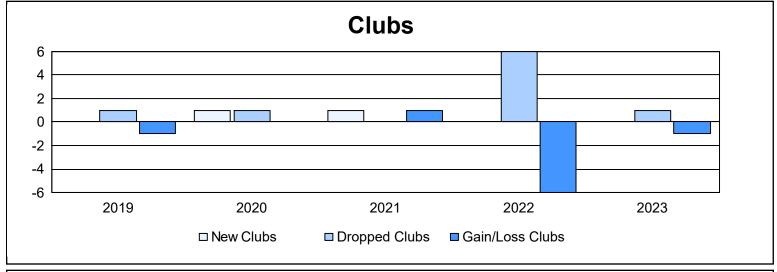
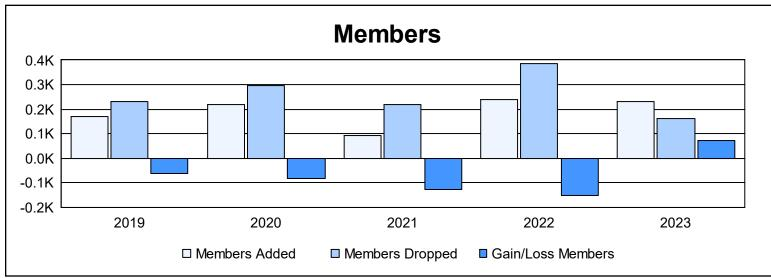
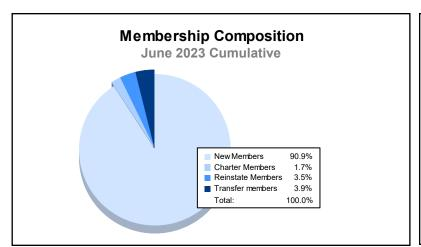
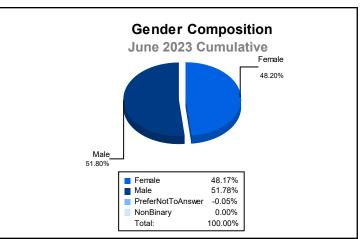
District LD 7 As of June 2023 Cumulative

| Year | New Clubs | Dropped Clubs | Gain/ Loss Clubs | New Members | Charter Members | Reinstate Members | Transfer Members | Total Member Added | Total Members Dropped | Gain/ Loss Members |
|-----------|--------------|------------------|------------------------|----------------|--------------------|----------------------|---------------------|--------------------------|-----------------------------|--------------------------|
| 2018-2019 | 0 | 1 | -1 | 166 | 3 | 0 | 2 | 171 | 232 | -61 |
| 2019-2020 | 1 | 1 | 0 | 179 | 23 | 5 | 10 | 217 | 298 | -81 |
| 2020-2021 | 1 | 0 | 1 | 55 | 28 | 5 | 3 | 91 | 218 | -127 |
| 2021-2022 | 0 | 6 | -6 | 144 | 16 | 61 | 16 | 237 | 387 | -150 |
| 2022-2023 | 0 | 1 | -1 | 210 | 4 | 8 | 9 | 231 | 160 | 71 |
| Average | 0 | 2 | -1 | 151 | 15 | 16 | 8 | 189 | 259 | -70 |









MBR0065 Page 2 of 2 10/6/2023 2:53:01PM